## WHISTLER HELI-SKIING

#### A Classic Canadian Heli-Ski Experience

that includes 173 glaciers and 475 runs over 432,000 acres, Whistler Heli-Skiing has what it takes to go the extra distance. Visit us at the Whistler Heli Store in the Carleton Lodge in Whistler Village or call us.



## THE WHISTLER

and local knowledge.

#### **Whistler Mountain**

## **Blackcomb Mountain**

► Rendezvous Lodge

► Glacier Creek

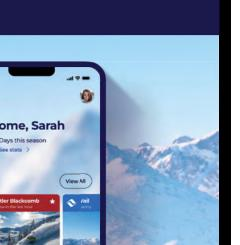
CANSKI





## UNLOCK THE MOUNTAIN With the new My Epic app.





#### What's Next?

Once you've got your legs under you, here are just a few ways to explore a bit more of our two mountains.

**BEGINNER ZONES** 

there's an easy route down.

and Magic Carpets.

base of Blackcomb Mountain.

**Slow Zones** See yellow highlighted areas on map where the areas are monitored for your safety.

WHERE TO START SEE MAP FOR REFERENCE

Whistler Blackcomb has ideal learning terrain. No matter what lift you take up,

Olympic "Mid" Station (Whistler Mountain) Midway up the Whistler Village Gondola. Slow-skiing Beginners' Zone, easy-loading Olympic Chair

Magic Chair Area (Blackcomb Mountain) Easy-loading triple chair and Magic Carpets, both next to the handy Rentals and Daylodge Services at the

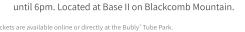
- **Blackcomb Mountain** Expressway to Easy Out accessed from the Blackcomb Gondola is perfect for both skiers and snowboarders. Green Line from the top of 7th Heaven is an easy traverse for skiers.
- Whistler Mountain Use Whiskey Jack or Ego Bowl in the Family Zone accessible from Emerald 6 Express and the top of the Whistler Village Gondola.

#### **FAMILIES**

With designated family ski areas and a host of other activities for all ages, any time is family time at Whistler Blackcomb.

#### **Blackcomb Mountain**

- Children's Adventure Park Terrain features, colourful characters and even a Magic Castle.
- Magic Castle The Magic Castle is located in the Children's Adventure
- Park, which is accessible via Easy Out—just above the base of the Catskinner chairlift.
- bubly® Tube Park Open at 10am on weekends and 11am on weekdays



## **Whistler Mountain**

- **Tree Fort** Access from Bear Cub trail, near the Big Red Express.
- **Family Zone** Underneath Emerald 6 Express with something for everyone.
- **Harmony Bowl** Steeps, glades, bumps and easy cruisers.
- School Yard Underneath Emerald 6 Express, accessible from Ego Bowl or Jolly Green Giant.

# **SNOW SCHOOL**



# SHOWCASE SNOWSDARD SURF & SKATE SHOP

## **CONTACT INFORMATION**

General Information & Reservations

1.800.766.0449

Vancouver 604.687.7507

Snow Report presented by TELUS Whistler 604.932.4211

If you have any questions or concerns regarding closures, safety or terrain, please contact the Ski Patrol.

**▶** Mountain Emergency **604.935.5555** For more information visit:





permitted on all Whistler Blackcomb property. For more information visit: whistlerblackcomb.com/about-us/smoke-free



## **Our Epic Promise**

We've committed to a zero net footprint — zero net emissions by 2030, zero waste to landfill by 2030 and zero net operating impact to forests and habitat.

epicpromise.com/environment/commitment-to-zero

Whistler Blackcomb — the Official Alpine Skiing Venue for the 2010 Olympic and Paralympic Winter Games

### **SAFETY**

#### Know It, Respect It, Ride It.

- ▶ If you see an accident on the hill that requires first aid: make a cross with skis or lay a snowboard above the site. Report the location and type of injury to the nearest ski area employee.
- ▶ Whistler Blackcomb recommends **helmet usage** for skiing or riding.
- ▶ Watch for changing conditions natural or man-made.
- ▶ Vehicles may be encountered on Whistler Blackcomb Mountains. Please slow down and give them a wide berth.
- ▶ Irresponsible, reckless, or discourteous skiing and riding on any part of the mountain may result in loss of lift access privileges.
- ► **Caution** snow immersion suffocation from deep snow or tree wells can be fatal. Always ride with a partner. Visit deepsnowsafety.org
- ▶ Difficulty ratings are relative to each ski area. Skiers and riders should work their way up starting with the easiest run, regardless of their ability level.
- ► Signage and fencing are used to inform you of the presence of a potential obstacle or hazard. Be aware that some hazards are not marked, use caution

### Whistler Adaptive Ski and Snowboard Program

Our trained and certified instructors and assistants help those with both physical and cognitive disabilities access and enjoy the slopes of Whistler Blackcomb.

#### **Respect the Mountains**

Skiing and riding beyond the area boundary may result in a lengthy hike, an overnight in the wilderness, and/or a potentially costly rescue. If you go, be prepared. Closed means closed. Violators will lose lift privileges.

Book ski and snowboard lessons with a

world-class instructor with offerings for all ages and ability levels. Gain new skills

mountain this season.

and the confidence to explore more of the

Reserve now at WhistlerBlackcomb.com,

at the nearest Snow School location, or call 1-800-766-0449 or +1-604-967-8950.

#### **Respect Others**

Respect Slow Zones. These are areas where children and beginners are most likely to be. There are no hits or jumps in this area.

#### **Respect Yourself**

Know your limits. There is no disgrace in declining a descent you are not comfortable with.



RECCO<sup>®</sup>

### **BACKCOUNTRY AND BC PARKS**

### **Garibaldi Provincial Park**

The area beyond the ski area boundary is neither controlled nor patrolled by the ski patrol. Some ski areas permit skiers and snowboarders to travel beyond the ski area boundary into the backcountry. Backcountry travel can be very hazardous and requires specialized equipment, training and experience. Do not travel into the backcountry if you are not qualified to do so.

For guests looking to explore the backcountry accessible from Whistler Blackcomb there are a number of resources available to boost your safety knowledge

whistlerblackcomb.com/mountain-info/backcountry





Open Tuesdays – Sundays 10am – 5pm\* \*Plan Your Visit at slcc.ca/visit

# INDIGENOUS EXPERIENCE

VISIT WHISTLER'S AUTHENTIC

connect with our two distinct Nations the Skwxwú7mesh and Lil'wat7úl. Guests hear storytelling from knowledgeable Cultural Ambassadors on an hourly guided tour. Experience distinctive carved house posts, canoes, weaving, bold artwork and artifacts throughout the museum and galleries. Explore the Gift Shop for Nations inspired cuisine at the Thunderbird Café.

1.866.441.SLCC (7522) @SLCCWhistler #SLCCWhistler



## **Blackcomb Glacier**

Enter from the top of the Showcase T-Bar, or experts can use the Spanky's Ladder entrance accessed from the top of the Glacier Express. Designated runs in this area are located within Blackcomb Glacier Provincial Park and are managed under a Park Use Permit for the purposes of snow and avalanche control. Closures will be in effect when avalanche danger exists and blasting may be in progress.

### Symphony Amphitheatre — Whistler Mountain

Take your vacation to the next level. With exclusive rights to big mountain terrain

1.888.HELISKI | whistlerheliskiing.com

WHISTLER HELI-SKIING



## **SHOPPING EXPERIENCE** Visit our village stores or on-mountain shops for the best selections

► Roundhouse Lodge

## **TERRAIN PARKS**

## Pre-ride, Re-ride, Freeride.

Prior to using Freestyle Terrain, you are responsible for familiarizing yourself with park features and etiquette. Obey all instructions, warnings and signs. Freestyle skills require maintaining control on the ground and in the air. Use of Freestyle Terrain exposes you to the risk

not recommended. You assume the risk.

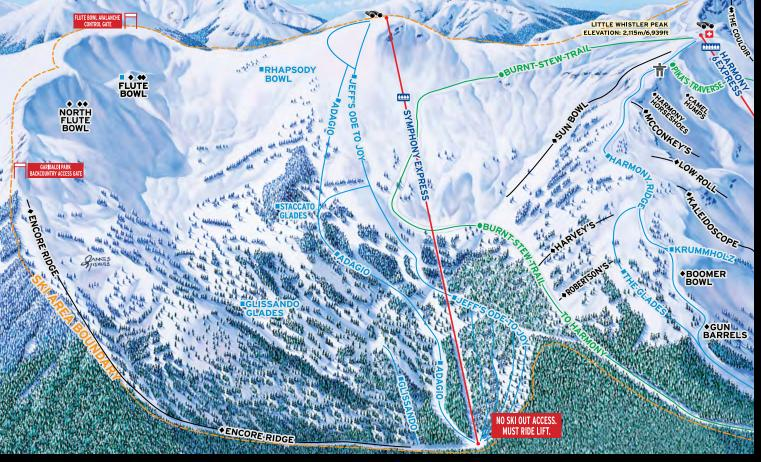
# DAKLEY





SHOWCASE

**CANSKI** 



Access to Flute Bowl from the Symphony Express, Harmony 6 Express or Peak Express chairs. Visibility and conditions in Flute Bowl can change rapidly. When in doubt, follow piste trail markers. Please follow all posted signs for boundary notification.



## 7th Heaven — Blackcomb Mountain

When the sun is shining, slap on the sunscreen and head for Heaven. Take skiers' left for panoramic cruising and amazing across-the-valley views of Whistler Mountain. To return to the Rendezvous, stay to skiers' right on Green Line.

**PEAK 2 PEAK** 

